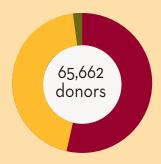
2020 giving results

The following figures summarize giving to the University of Minnesota in fiscal year 2020, which ran from July 1, 2019, through June 30, 2020. The \$385 million raised in gifts and commitments was the highest total in University history. These figures are reported by the University of Minnesota Foundation, which raises and manages gifts to the U of M.

University-wide fundraising results			
	Fiscal 2020	Fiscal 2019	Fiscal 2010
Gifts, pledges, and other future commitments	\$385 million	\$361 million	\$186 million
Distributions for University purposes †	\$202 million	\$211 million	\$143 million
University of Minnesota Foundation endowment ***	\$2.5 billion	\$2.5 billion	\$1.3 billion
Combined University endowments ****	\$3.9 billion	\$4.0 billion	\$2.2 billion

[†]Preliminary and unaudited

How the University's highest giving total stacks up

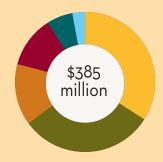


Donors of 2020 gifts Total: 65,662

This includes all donors to the U, with gifts ranging from \$1 to \$25 million.

- Alumni 34,166 **52%**
- Other individuals 28,310 43%
- Organizations 3,186 **5%**



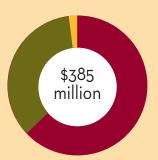


Purpose of 2020 gifts Total: \$385 million

The \$385 million in gifts raised includes outright gifts, pledges, and future commitments.

- Program support*
- Student support \$119 million 31%
- Capital improvements \$53 million 14%
- Research \$47 million 12%
- Faculty and staff support \$25 million **6%**
- Outreach and community engagement \$10 million 3%

'Includes crossdisciplinary support, undesignated planned gifts, and support for campus programs



Types of 2020 gifts Total: \$385 million

- Cash and pledges \$241 million 63%
- Future (estate and deferred gifts) \$135 million 35%
- Property and in-kind gifts \$9 million 2%

[&]quot;Includes endowments of the University of Minnesota Foundation and Minnesota Landscape Arboretum Foundation

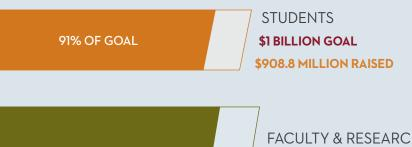
[&]quot;Includes the University of Minnesota Foundation endowment and the University of Minnesota Consolidated Endowment Fund

Driven campaign results

The following figures summarize private investment in the University of Minnesota during *Driven: The University of Minnesota Campaign* (July 2011 through June 2020). The campaign announced its public phase in September 2017, and is expected to conclude by June 2021.



Campaign progress by purpose



FACULTY & RESEARCH

90% OF GOAL

\$1.8 BILLION RAISED

120% OF GOAL & OU

UNIVERSITY INITIATIVES
& OUTREACH \$1 BILLION GOAL
\$1.2 BILLION RAISED





driven.umn.edu